

Potable water valve, 2-way, Flange

- For potable water applications
- NSF/ANSI 372 Lead Free
- NSF/ANSI 61 Water Quality
- CRN: OC/2102CL
- MSS SP67-2002a





2-year warranty



Technical data

С.	in	~	1	2	_	lata	
FU	411	L	U	IIа	u	ala	

Valve size [mm]	6" [150]
Fluid	Potable water
Fluid Temp Range (water)	-22250°F [-30120°C]
Body Pressure Rating	ANSI Class Consistent with 125, 200 psi CWP
Close-off pressure ∆ps	150 psi
Flow characteristic	modified equal percentage
Installation position	upright to horizontal (in relation to the stem)
Servicing	maintenance-free
Rangeability Sv	30:1 (for 3070° range)
Flow Pattern	2-way
Leakage rate	0%
Controllable flow range	90° rotation
Cv	1579
Maximum Velocity	12 FPS
Lug threads	3/4-10 UNC
Wallanda alla	Destile and have ACTALAFOC

Materials

Valve body	Ductile cast iron ASTM A536
Body finish	Epoxy powder coating (black RAL 9005)
Stem	416 stainless steel
Stem seal	Buna-N
Seat	EPDM
Pipe connection	for use with ANSI class 125/150 flanges
Bearing	RPTFE
Disc	Aluminum Bronze
Non-Spring	DRB(X)
	DRCB(X) N4
Electrical fail-safe	DKRB(X)

Suitable actuators

	7	\
	1	\
_/		. \

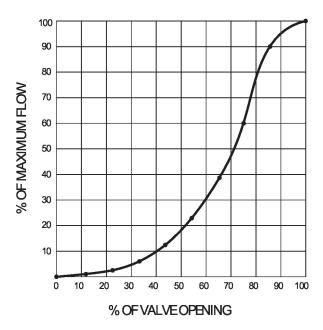
• The valve has to be exercised at least once a week, so that the quality of potable water as well as the functionality are not affected.

Safety notes



Product features

Flow/Mounting details

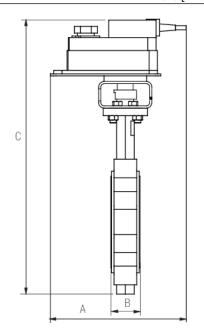


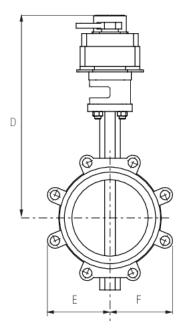
Mode of operation The valve is adjusted by a rotary actuator. The rotary actuator is connected by an on/off signal. Open the ball valve counterclockwise and close it clockwise.

Dimensions

 DN
 Weight

 150
 26 lb [11.8 kg]

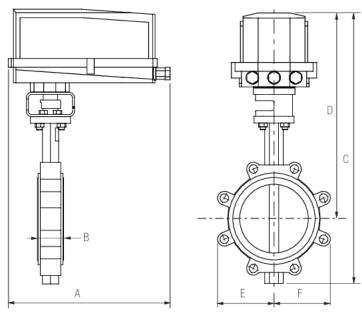




Valve with DR/DK Actuator

Α	В	С	D	E	F	Number of Bolt Holes
11.3" [286]	2.3" [58]	22.1" [562]	18.0" [457]	5.4" [137]	5.4" [137]	8





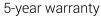
Valve with DR N4/DK N4 Actuator

Α	В	C	D	E	F	Number of Bolt Holes
14.1" [358]	2.3" [58]	25.1" [638]	20.1" [511]	5.4" [137]	5.4" [137]	8

Modulating, Electrical Fail-Safe, 24 V, for DC 2...10 V or 4...20 mA Control Signal









T		
IACNI	ובאות	data
I CCI II	IIICai	uata

Electrical data	Nominal voltage	AC/DC 24 V
	Nominal voltage frequency	50/60 Hz
	Nominal voltage range	AC 19.228.8 V / DC 21.628.8 V
	Power consumption in operation	12 W
	Power consumption in rest position	3 W
	Transformer sizing	21 VA
	Electrical Connection	Terminal blocks
	Overload Protection	electronic thoughout 090° rotation
Functional data	Torque motor	90 Nm
	Operating range Y	210 V
	Operating range Y note	420 mA w/ ZG-R01 (500 Ω, 1/4 W resistor)
	Input Impedance	100 kΩ for 210 V (0.1 mA), 500 Ω for 420 mA, 1500 Ω for On/Off
	Operating range V variable	
	Operating range Y variable	Start point 0.530 V End point 2.532 V
	Operating modes optional	variable (VDC, PWM, on/off, floating point)
	Position feedback U	210 V
	Position feedback U note	Max. 0.5 mA
	Position feedback U variable	VDC variable
	Direction of motion motor	selectable with switch 0/1
	Direction of motion fail-safe	reversible with switch
	Manual override	external push button
	Running Time (Motor)	150 s / 90°
	Running time motor variable	90150 s
	Running time fail-safe	<35 s
	Noise level, motor	45 dB(A)
	Noise level, fail-safe	50 dB(A)
	Position indication	Mechanically, pluggable
Safety data	Power source UL	Class 2 Supply
,	Degree of protection IEC/EN	IP54
	Degree of protection NEMA/UL	NEMA 2
	Enclosure	UL Enclosure Type 2
	Quality Standard	ISO 9001
	UL 2043 Compliant	Suitable for use in air plenums per Section 300.22(C) of the NEC and Section 602 of the IMC
	Ambient humidity	Max. 95% RH, non-condensing
	Ambient temperature	-22122°F [-3050°C]
	Storage temperature	-40176°F [-4080°C]
	Servicing	maintenance-free
	· J	



Technical data sheet DKRX24-MFT-T

Weight	Weight	3.2 lb [1.5 kg]
Materials	Housing material	Die cast aluminium and plastic casing

Accessories

Gateways	Description	Туре
	Gateway MP to BACnet MS/TP	UK24BAC
	Gateway MP to Modbus RTU	UK24MOD
	Gateway MP to LonWorks	UK24LON
Electrical accessories	Description	Туре
	Service Tool, with ZIP-USB function, for programmable and communicative Belimo actuators, VAV controller and HVAC performance devices	ZTH US
Mechanical accessories	Description	Туре
	Terminal-strip cover for NEMA 2 rating (-T models).	ZS-T
Tools	Description	Туре
	Connection cable 10 ft [3 m], A: RJ11 6/4 ZTH EU, B: 3-pin Weidmüller and supply connection	ZK4-GEN
	Service Tool, with ZIP-USB function, for programmable and communicative Belimo actuators, VAV controller and HVAC performance	ZTH US

Electrical installation

INSTALLATION NOTES

A Provide overload protection and disconnect as required.

Actuators may also be powered by DC 24 V.

6 Only connect common to negative (-) leg of control circuits.

 Λ A 500 Ω resistor (ZG-R01) converts the 4...20 mA control signal to 2...10 V.

For triac sink the Common connection from the actuator must be connected to the Hot connection of the controller. Position feedback cannot be used with a triac sink controller; the actuator internal common reference is not compatible.

💫 IN4004 or IN4007 diode. (IN4007 supplied, Belimo part number 40155).

Actuators are provided with a numbered screw terminal strip instead of a cable.

Meets cULus requirements without the need of an electrical ground connection.

Warning! Live electrical components!

During installation, testing, servicing and troubleshooting of this product, it may be necessary to work with live electrical components. Have a qualified licensed electrician or other individual who has been properly trained in handling live electrical components perform these tasks. Failure to follow all electrical safety precautions when exposed to live electrical components could result in death or serious injury.

Wiring diagrams

